

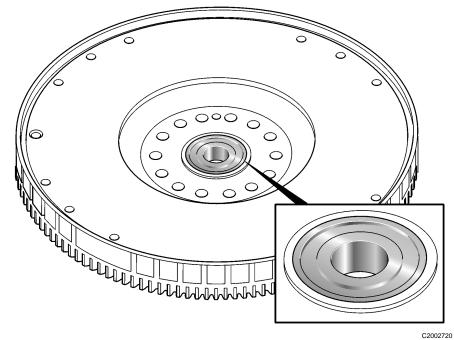
This Service Bulletin replaces SB 216-45, "Flywheel Bearing, Replacement" dated 4.2007, publication no. PV776–20179877.

Service Bulletin Trucks

Date	Group	No.	Page
11.2007	216	45	1(3)

Flywheel Bearing, Replacement D11F, D13F, D16F

Flywheel Bearing, Replacement



Contents

• "Flywheel Bearing, Replacement" page 3

Volvo Trucks North America	Date	Group	No.	Page
Service Bulletin	11.2007	216	45	2(3)

Special equipment

Please refer to tool information, group 08, for information on ordering special tools.

Special tools





9991801 Handle

9991821 Extractor



9992564 Installation tool

2169-03-03-01 Flywheel Bearing, Replacement

Clutch removed

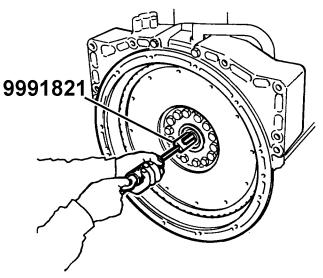
You must read and understand the precautions and guidelines in Service Information, group 20, "General Safety Practices, Engine" before performing this procedure. If you are not properly trained and certified in this procedure, ask your supervisor for training before you perform it.

Special tools: 9991801, 9991821, 9992564

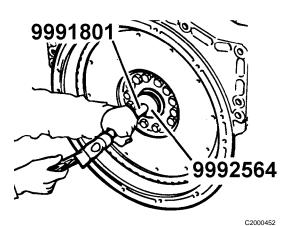
1

Install the bearing extractor, then remove the old bearing.

9991821







2

Clean the flywheel and check for any wear or damage.

3

Install the new bearing.

9991801, 9992564